

1A, 200V - 1000V Fast Recovery Surface Mount Rectifier

FEATURES

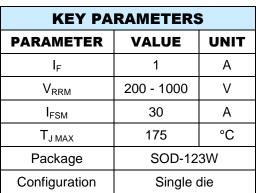
- AEC-Q101 qualified
- Glass passivated chip junction
- Ideal for automated placement
- Low profile package
- Low power loss, high efficiency
- Moisture sensitivity level: level 1, per J-STD-020
- RoHS Compliant
- Halogen-free according to IEC 61249-2-21

APPLICATIONS

- DC to DC converter
- Automotive application
- Car lighting
- Snubber
- General purpose

MECHANICAL DATA

- Case: SOD-123W
- Molding compound meets UL 94V-0 flammability rating
- Terminal: Matte tin plated leads, solderable per J-STD-002
- Meet JESD 201 class 2 whisker test
- · Polarity: Indicated by cathode band
- Weight: 0.016g (approximately)











SOD-123W



PARAMETER	SYMBOL	RS1D	RS1G	RS1J	RS1K	RS1M	UNIT
		LWH	LWH	LWH	LWH	LWH	ONT
Marking code on the device		RDLW	RGLW	RJLW	RKLW	RMLW	
Repetitive peak reverse voltage	V_{RRM}	200	400	600	800	1000	V
Reverse voltage, total rms value	$V_{R(RMS)}$	140	280	420	560	700	V
Forward current	I _F			1			А
Peak forward surge current, 8.3ms single half sine-wave superimposed on rated load	I _{FSM}	30			А		
Junction temperature	T_J	- 55 to +175			°C		
Storage temperature	T _{STG}	- 55 to +175			°C		

1

THERMAL PERFORMANCE					
PARAMETER	SYMBOL	TYP	UNIT		
Junction-to-lead thermal resistance	$R_{\Theta JL}$	25	°C/W		
Junction-to-ambient thermal resistance	R _{OJA}	80	°C/W		

ELECTRICAL SPECIFICATIONS (T _A = 25°C unless otherwise noted)						
PARAMETER		CONDITIONS	SYMBOL	TYP	MAX	UNIT
Forward voltage ⁽¹⁾		I _F = 1A, T _J = 25°C	V _F	-	1.3	V
Reverse current @ rated V _R ⁽²⁾		T _J = 25°C	1	-	5	μA
		T _J = 125°C	– I _R	-	150	μΑ
RS1DI RS1GI Reverse recovery time RS1JI		$I_F = 0.5A, I_R = 1.0A,$	= 1.0A, t _{rr}	-	150	ns
•	RS1KLWH RS1MLWH	I _{rr} = 0.23A		-	- 250	ns

Notes:

- 1. Pulse test with PW = 0.3ms
- 2. Pulse test with PW = 30ms

ORDERING INFORMATION				
ORDERING CODE ⁽¹⁾	PACKAGE	PACKING		
RS1xLWH	SOD-123W	10,000 / Tape & Reel		

Notes:

1. "x" defines voltage from 200V(RS1DLWH) to 1000V(RS1MLWH)



CHARACTERISTICS CURVES

 $(T_A = 25^{\circ}C \text{ unless otherwise noted})$

Fig.1 Forward Current Derating Curve

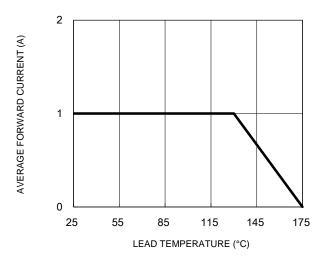


Fig.3 Typical Reverse Characteristics

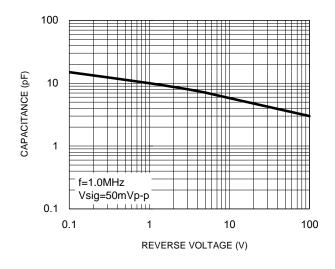
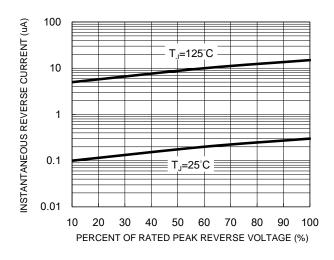


Fig.2 Typical Junction Capacitance

Fig.4 Typical Forward Characteristics



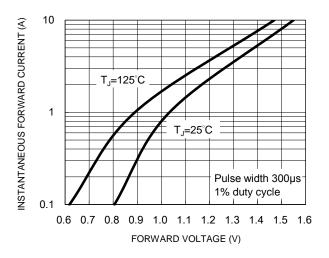
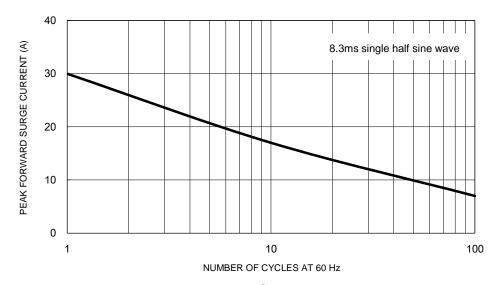


Fig.5 Maximum Non-Repetitive Forward Surge Current

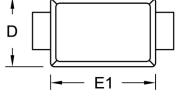


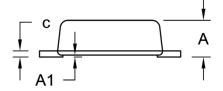


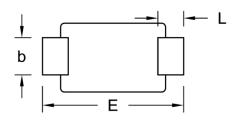


PACKAGE OUTLINE DIMENSIONS

SOD-123W

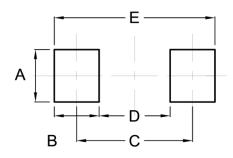






DIM.	Unit	(mm)	Unit (inch)		
Diw.	Min.	Max.	Min.	Max.	
Α	0.90	1.02	0.035	0.040	
A1	0.00	0.10	0.000	0.004	
b	0.90	1.05	0.035	0.041	
С	0.10	0.22	0.004	0.009	
D	1.70	1.90	0.067	0.075	
E	3.60	3.80	0.142	0.150	
E1	2.60	2.90	0.102	0.114	
L	0.50	0.85	0.020	0.033	

SUGGESTED PAD LAYOUT



Symbol	Unit (mm)	Unit (inch)
Α	1.40	0.055
В	1.20	0.047
С	3.10	0.122
D	1.90	0.075
E	4.30	0.169

MARKING DIAGRAM



P/N = Marking Code ΥW = Date Code F = Factory Code



Taiwan Semiconductor

Notice

Specifications of the products displayed herein are subject to change without notice. TSC or anyone on its behalf assumes no responsibility or liability for any errors or inaccuracies.

Purchasers are solely responsible for the choice, selection, and use of TSC products and TSC assumes no liability for application assistance or the design of Purchasers' products.

Information contained herein is intended to provide a product description only. No license, express or implied, to any intellectual property rights is granted by this document. Except as provided in TSC's terms and conditions of sale for such products, TSC assumes no liability whatsoever, and disclaims any express or implied warranty, relating to sale and/or use of TSC products including liability or warranties relating to fitness for a particular purpose, merchantability, or infringement of any patent, copyright, or other intellectual property right.

The products shown herein are not designed for use in medical, life-saving, or life-sustaining applications. Customers using or selling these products for use in such applications do so at their own risk and agree to fully indemnify TSC for any damages resulting from such improper use or sale.